Woodlore Shutters

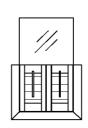
Special Options

Café Shutters

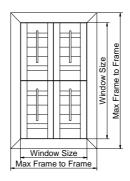
- The top of the panel requires a special finish.
 Please indicate "café shutter" when placing orders.
- The shutter does not come with recessed magnet on top.

Double-Hung Shutters*

- For total number of panels, please include panels in both rows.
- Bifold panel is not available under this option.
- For panel configuration, please provide panel fold for one row.
- The default location for the division point is the center unless specified otherwise.
- Horizontal T Post^{*} can be added for increased structural integrity.

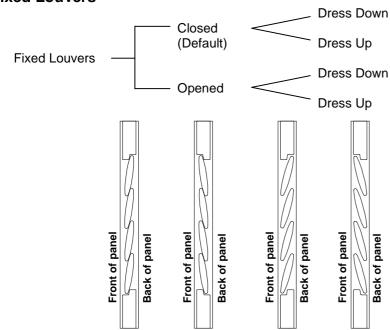








Fixed Louvers

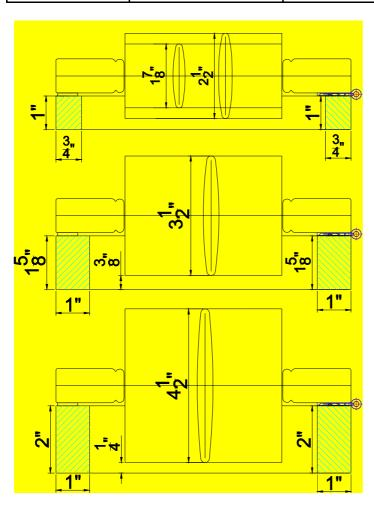


^{*}Surcharge applies. Please see Options and Surcharges page for details.

Batten size for Type E/F

• The batten is placed behind the Type E/F panel to block light.

Louver size	Batten Width	Batten thickness
1 7/8" & 2 1/2"	3/4"	<mark>1"</mark>
<mark>3 1/2"</mark>	<mark>1"</mark>	1 5/8"
4 1/2"	<mark>1"</mark>	<mark>2"</mark>



^{*}Surcharge applies. Please see Options and Surcharges page for details.